

# PLM-1022 Assembly and mounting Instructions

Page 1 of 2

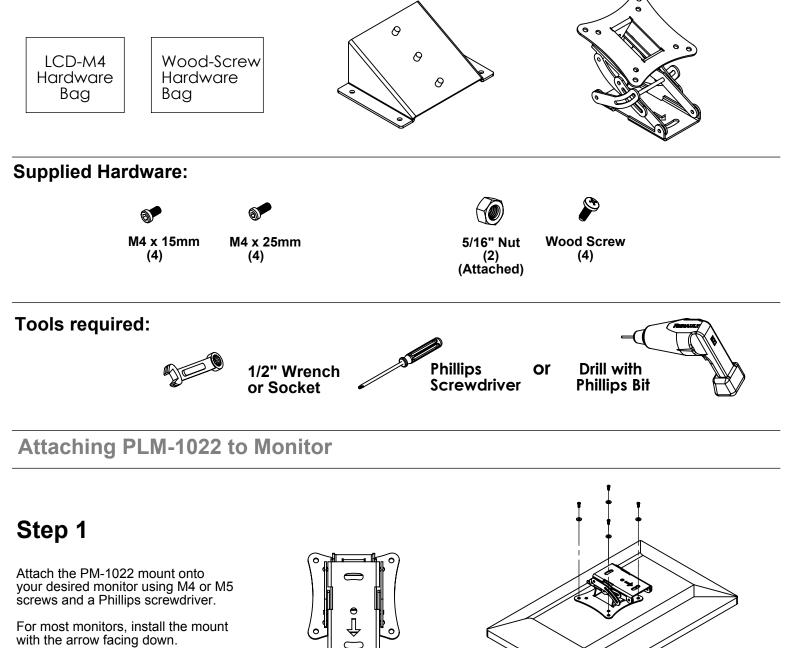
Thank you for purchasing VFI's PLM-1022 monitor mounting system. This product was designed for podium and lecturn applications and is compatible with most 10"-24" monitors.

VIDED FURNITURE INTERNATIONAL

**Note:** If you cannot understand these instructions or are concerned about safety of the installation Contact a qualified contractor or contact VFI at 1-877-834-3876.

Confirm all hardware is included before you begin assembly. Not all hardware supplied will be used depending on the manufacturer of your display/s.

#### Supplied Parts:



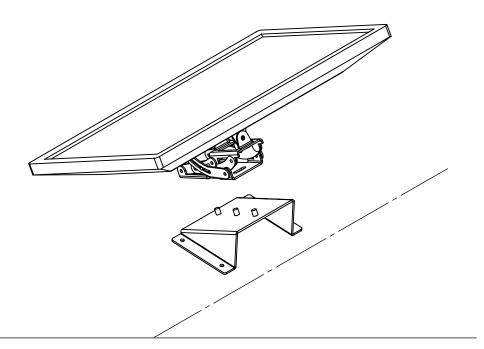
VIDEO FURNITURE INTERNATIONAL 190 Don Hillock Drive Aurora, Ontario L4G 0G9 www.video-furn.com Toll Free: 1-877-834-3876 Fax: 1-905-751-1488 Local:905-751-1459

#### **Positioning Before Attaching**

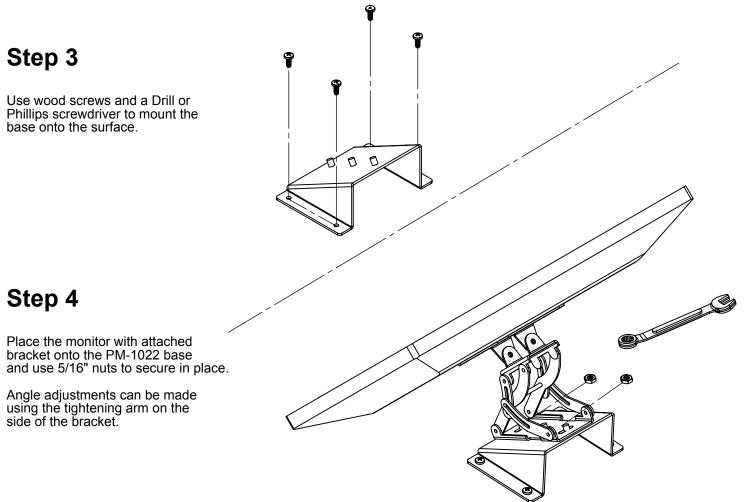
### Page 2 of 2

## Step 2

Place the PLM-1022 base onto your podium or lecturn surface and use the monitor assembly to find the desired mounting location.



#### **Attaching to Surface**



# Your Done!

VIDEO FURNITURE INTERNATIONAL 190 Don Hillock Drive Aurora, Ontario L4G 0G9 www.video-furn.com Toll Free: 1-877-834-3876 Fax: 1-905-751-1488 Local:905-751-1459